

## 2023 Fiveth International Conference on Cybernetics and Intelligent Systems (ICORIS)

Pangkal Pinang, Bangka Belitung Island, Indonesia

(Hybrid Conference)

October 06th-07th, 2023

Part Number: CFP23BWC-ART ISBN: 979-8-3503-6948-9

# 2023 Fiveth International Conference on Cybernetics and Intelligent Systems (ICORIS)

Pangkal Pinang, Indonesia

(Virtual) Phone: +62 831-7784-1425

Email: icoris2019@gmail.com

Website: <a href="http://icoris.org/">http://icoris.org/</a>

October 06<sup>th</sup>-07<sup>th</sup>, 2023

Part Number: CFP23BWC-ART ISBN: 979-8-3503-6948-9

2023 Fiveth International Conference on

Cybernetics and Intelligent Systems (ICORIS)

Copyright ©2023 by the Institute of Electrical and Electronics Engineers, Inc. All rights

reserved.

**Copyright and Reprint Permission** 

Abstracting is permitted with credit to the source. Libraries are permitted to photocopy beyond

the limit of U.S. copyright law, for private use of patrons, those articles in this volume that carry

a code at the bottom of the first page, provided that the per-copy fee indicated in the code is

paid through the Copyright Clearance Center, 222 Rosewood Drive, Danvers, MA 01923.

Other copying, reprint, or reproduction requests should be addressed to IEEE Copyrights

Manager, IEEE Service Center, 445 Hoes Lane, P.O. Box 1331, Piscataway, NJ 08855-1331.

ISBN: 978-1-6654-5395-0

Additional copies of this publication are available from

Curran Associates, Inc.

57 Morehouse Lane

Red Hook, NY 12571 USA

+1 845 758 0400

+1 845 758 2633 (FAX)

iv

#### **PREFACE**

Assalaamu 'alaykum warahmatullahi wabarakaatuh,



After four successful ICORIS conference sessions, we are proud to present the fifth edition of ICORIS. We believe that ICORIS 2023 is an excellent and wonderful opportunity that allows researchers to present and discuss the latest innovations, results and developments in their research topics. This year's theme is "Accelerating the Implementation of AI for Human Well-Being". This conference is expected to strengthen collaboration and provide a forum for academics, professionals and researchers to discuss and exchange research results, innovative ideas and experiences to advance the fields of Information Technology, Information Systems and Electronics Engineering in the modern world. This event will include extensive discussions and consist of additional workshops, guest speaker sessions, and engaging social events that will help

our future leaders develop their networks and turn their ideas into action.

ICORIS 2023 covers the general areas of communications and information technology. It provides a forum for presenting and discussing the latest innovations, results, and developments in Signal processing and Analysis, Computing and Processing, Communication, Networking, Security and Broadcasting, Power, Energy, and Industry Application, Information Systems and Multimedia, Robotics and Control. We present several tracks separated into nine thematic areas, each ICORIS 2023 track is a carefully curated selection of sessions and activities focused on an important current or emerging issue. There were 211 papers submitted and only 80 papers were accepted to be presented at this Conference. Accepted papers will be presented in one of the regular sessions and will be published in the conference proceedings volume. All accepted papers are submitted to IEEEXplore. IEEE Conference Number: #60118.

On behalf of the ICORIS 2023 committee, we extend a warm welcome and thank all the Key Speakers, Reviewers, Writers, and Committee, for their valuable efforts, guidance, contributions and support

Wa billahi taufiq wal hidaayah. Wallahul muwaffiq ila aqwamit-tharieq.

Wasalaamu 'alaykum warahmatullahi wabarakaatuh. Husni Teja Sukmana, Ph.D







# The 5<sup>th</sup> ICORIS 2023

INTERNATIONAL CONFERENCE ON CYBERNETICS AND INTELLIGENT SYSTEMS

Hybrid Conference October 6<sup>th</sup>-7<sup>th</sup>, 2023

# Host































#### THE COMMITTEE OF ICORIS 2023

#### **Program Committee**

- 1. Prof. Riyanarto Sarno, Ph.D. (Institut Teknologi Sepuluh Nopember (ITS)), Indonesia
- 2. Prof. Pitoyo Hartono (Chukyo University, Toyota), Japan
- 3. Prof. Harold Boley (Faculty of Computer Science, University of New Brunswick, NB), Canada
- 4. Prof. Eko Sediyono, PhD (Universitas Satya Wacana, Indonesia)
- 5. Prof. Agus Buono (IPB University, Indonesia)
- 6. Prof. Joko Lianto Buliali, Msc, Phd (Institut Teknologi Sepuluh Nopember(ITS)), Indonesia
- 7. Prof. Ir. Arif Djunaidy M.Sc., Ph.D. (Institut Teknologi Sepuluh Nopember (ITS)), Indonesia
- 8. Prof. Dr.rer.nat. Achmad Benny Mutiara, Q.N, Ssi, Skom (Universitas Gunadarma), Indonesia
- 9. Prof. Sri Hartati, M.Sc., Ph.D. (IndoCEIS/UGM)
- 10. Prof. Dr. Muhammad Zarlis (Universitas Sumatera Utara), Indonesia.
- 11. Prof. Dr Eri Prasetyo Wibowo, SSi, MMSI (Universitas Gunadarma), Indonesia
- 12. Rafał Dreżewski, Ph.D. (AGH University of Science and Technology), Poland
- 13. Assoc. Prof. Huynh Thi Thanh Binh (Hanoi University of Science and Technology (HUST)), Viet Nam
- 14. Prof. Dr. Mustafa Bin Mat Deris (Universiti Tun Hussein Onn Malaysia (UTHM)), Malaysia
- 15. Assoc. Prof. Somnuk Phon-Amnuaisuk (Universiti Teknologi Brunei), Brunei Darussalam
- 16. Amil Ahmad Ilham, ST., MIT, PhD( Universitas Hasanuddin), Indonesia
- 17. Daniel Oranova, S.Kom., M.Sc.PD.Eng. (Institut Teknologi Sepuluh Nopember (ITS)), Indonesia
- 18. Arief Setyanto, S.Si., M.T., Ph.D. (AMIKOM Yogyakarta), Indonesia
- 19. Dr. Ir. Untung Rahardja, M.T.I., MM. (Universitas Raharja), Indonesia
- 20. Andrew Tanny Liem, PhD (Universitas Klabat), Indonesia
- 21. Husni Teja Sukmana, PhD (Universitas Islam Negeri Syarif Hidayatullah), Indonesia
- 22. Dr Evi Triandini (ITB Stikom Bali, Indonesia)
- 23. Dr Kusrini ( Univ Amikom Yogyakarta, Indonesia)
- 24. Dr Bambang Krismon Triwijoyo( Universitas Bumigora), Indonesia

#### **Steering Committee**

- 1. Dr. Y. Johny W. Soetikno, SE., MM. (Universitas Dipa Makassar, Indonesia)
- 2. Danny Ivan Rantung, MBA, PhD (Universitas Klabat)
- 3. Dr. Dadang Hermawan (ITB STIKOM Bali)
- 4. Dr. Ir. Djoko Soetarno, D.E.A (Binus University)
- 5. Prof. Dr. M. Suyanto, MM. (AMIKOM Yogyakarta)
- 6. Prof. Dr. Ir. Harjanto Prabowo, M.M. (Rektor Universitas Bina Nusantara)
- 7. Prof. Dr. Ir. Edi Noersasongko, M.Kom (Universitas Dian Nuswantoro Semarang)
- 8. Dr. Sandy Kosasi, MM., M.Kom. (STMIK Pontianak)
- 9. Dr. Rika Rosnelly, S.Kom., M.Kom. (Universitas Potensi Utama)
- 10. Dr. Po Abas Sunarya, M.Si. (STMIK Raharja)
- 11. Dr Berlilana, M.Kom (Univ Amikom Purwokerto, Indonesia)
- 12. Dr Anthony Anggrawan, M.T., PhD (Univ Bumigora Mataram, Indonesia)
- 13. Mus Aidah, S.Pd., MM. (STMIK Adhi Guna Palu)
- 14. Djuniharto, S.Kom., M.Kom( stmik PGRI, banyuwangi, Indonesia)
- 15. Dr. Hj. Rosiyati Mh Thamrin, SE., MM. (STMIK Sepuluh Nopember Jayapura)
- 16. M Hari Purwidiantoro, S.Kom., M.Kom(STMIK AMIKOM Surakarta, Indonesia)
- 17. Muchammad Naseer, M.Kom (STT Bandung, Indonesia)
- 18. Benedictus Effendy, ST., MT (STMIK Palcomtec Palembang, Indonesia)
- 19. Dr. Hadi Santoso, S.Kom., M.Kom. (Institut Sains dan Bisnis ATMALUHUR, INdonesia)

- 20. Suardi B Haruna, S.Si., M.Si (STMIK PROFESIONAL, Makasar, Indonesia)
- 21. Dr. Bob Subhan Riza, S.T, M.Kom (Universitas Potensi Utama, Medan, Indonesia)
- 22. Dr. Dina Fitria Murad., M.Kom., CEAA., SMIEEE (Bina Nusantara University, Jakarta, Indonesia)

#### Technical Program Committee (TPC)

Chair : Husni Teja Sukmana, Ph.D (UIN Syarif Hidayatullah Jakarta, Indonesia)

C0-Chair : Dr. Evi Triandini, M.Kom (ITB Stikom Bali, Indonesia)

Program Chair : Dr. Eng. Wilem Musu, S.Kom., MT. (Universitas Dipa Makasar)

Publication Chair : Fujiati, M.Kom (Universitas Potensi Utama)

Secretary : Erfan Hasmin, S.Kom, MT (Universitas Dipa Makasar)

#### **Organizing Committee**

#### General Chair

Maxrizal, S.Pd.Si, M.Sc (ISB Atma Luhur, Indonesia)

#### Committee Members

- Bambang Adiwinoto, M.Kom
- Yurindra, MT
- Agus Dendi Rachmatsyah, M.Kom
- Seno Hadi Saputro, SE, MM
- Eza Budi Perkasa, M.Kom
- Yohanes Setiawan Japriadi, M.Kom
- Sujono, M.Kom
- Supardi, M.Kom
- Parlia Romadiana, M.Kom
- Yudi Septiawan, S.Pd, M.Si
- Dian Novianto, M.Kom
- Ari Amir Alkodri, M.Kom
- Rahmat Sulaiman, M.Kom
- R. Ferry Bakti Atmaja, SH, MM
- Lukas Tommy, M.Kom
- Benny Wijaya, ST, M.Kom
- Tri Sugihartono, M.Kom
- Sinta S., M.Pd
- Niken Sumarni, SE, M.Akt
- Chandra Kirana, M.Kom
- Devi Irawan, M.Kom
- Syafrul Irawadi, M.Kom
- Laurentinus, M.Kom

Document Title ICORIS 2023 Cover Page ICORIS 2023 Title Page ICORIS 2023 Committees	Authors
ICORIS 2023 Preface ICORIS 2023 TOC	
Machine Learning Model to Selection of Job Applicant Documents to Increase The Human Resources Department	Inayatulloh; R. D. Mangruwa; P. Cahya S; N. K. S. Putri
IoT and Blockchain Technology Adoption Models to Increase Transaction Transparency in The Car Rental Industry	Inayatulloh; I. K. Hartono; L. Yulianti; J. Fredricka; Khairil; N. Rahayu
Security Implementation Againts a Server Using SonicWall	A. A. Santoso Gunawan; B. A. Wicaksana; A. C. Ady Wijaya; A. R. Adi Poernama; I. S. Edbert
Predicting Factors Related to Student Performance Using Decision Tree	M. Karmagatri; D. Kurnianingrum; M. R. Suciana; S. Aulia Utami
Entity Matching Analysis using SIF, RNN, Attention and Hybrid Methods for	M. A. Amri Muzammil; E. Raditya; N. A. Rakhmawati
Customer Clustering and Classification Based on Location and Online Store	T. Mauritsius; A. Dhimathera; A. A. Susilo; Y. Dwi Asima Purba
Customer Segmentation Based On RFM: A Case Study in the context of Pandemic	T. Mauritsius; A. Turmawan; H. Herdiansyah
Audio-based Indonesia Toxic Language Classification using Bidirectional Long Short	M. Luckianto; R. Addison; V. Vincent; Y. Muliono; S. Y. Prasetyo
Branch & Bound Algorithm Implementation on Package Delivery Route	D. Willow; R. Fernando; W. Tanjaya; H. A. Putri; K. Margi Suryaningrum
Estimated Twitch Streamer Revenue Using Linear Regression Algorithm	D. Haposan; M. N. Hidayat; A. Santosa; M. A. Ibrahim; M. Rizki Nur Majiid
Efficiency Analysis of Brute Force and Knuth Morris Pratt Algorithms for	A. Alvin; D. G. Ramadhany; R. Insan Rabbani; K. M. Suryaningrum; H. Amalia Saputri
The Blockchain Model for Drug Management to Increase The Transparency of Drug Distribution and Drug Authenticity	I. Inayatulloh; H. Pracoyo; N. K. Soeprapto Putri
Text Vectorization Techniques for Trending Topic Clustering on Twitter: A Comparative Evaluation of TF-IDF, Doc2Vec, and	A. D. Susanto; S. Andrian Pradita; C. Stryadhi; K. E. Setiawan; M. Fikri Hasani
Digital Innovation Approach for Stunting	C. V. Nathalie; C. Gunawan; F. Febrianne; H.

Knowledge and Awareness Development in Christiawan; J. W. Lukmarda; K. Azzahra; I. N. Alam; N. Accuracy of Comparison Random Forest, Gradient Boosting Tree, Decision Tree, and NaÃ-ve Bayes Algorithms in Predicting the Size of Companies Where Data Scientist Classification of Heart Disease:

Y. Boer; L. Valencia; M. R. Setiadi; K. Eka Setiawan; M. Comparative Analysis using KNN, Random

F. Hasani

Forest, Gaussian Naive Bayes, XGBoost, Cyberbullying Detection: An Investigation

into Natural Language Processing and

Classifying and Predicting The Rating

Sentiment of Women's E-commerce

Clothing Reviews: A Comparative Study

F. Hasani

D. V. Chow; F. Natania; O. T. Nathanael; K. E. Setiawan; M. F. Hasani
I. Yabes; N. Aryanti; R. J. Pradana; K. Eka Setiawan; M. F. Hasani

The Blockchain Technology's Adoption by I. Inayatulloh; D. L. Kusumastuti; I. K. Hartono Research and Manuscript Publication in Higher Education : Conceptual Model Analyzing Customer and User Preferences E. Triandini; R. Wulandari; I. G. Ngurah Satria Wijaya; on Messenger as A Platform in Indonesia W. C. Ayu Pratami; I. K. Putu Suniantara; Sugiarto; A. C. A Concentration Selection In Study I. G. Ayu Nandia Lestari; D. G. Hendra Divayana; K. Y. **Programs Using SMOTE Techniques With** Ernada Aryanto Implementation of Convolutional Neural I. N. Y. P. Darma; S. N. F. Siagian; R. A. Darwin; E. F. A. Network to Minimize Wildlife-Vehicle Sihotang; E. Irwansyah The Influence of Behavioral Intention of T. Nur; H. Azzahra Using PayLater Apps on Consumptive Behavior Moderated by Financial Literacy The Impact of Hyperparameter Tuning in A. Halim; C. Chow; M. Amabel; S. Achmad; R. Sutoyo Convolutional Neural Network on Image Classification Model: A Case Study of Plant Collaborative Filtering for Steam Games W. E. Lomanto; V. Andrian; S. Achmad; R. Sutoyo Recommendation Analysing the Impact of Robot, Artificial N. S. Lestari; D. Rosman; A. P. Veithzal; V. R. Zainal; I. Intelligence, and Service Automation Triana Awareness, Technostress and Technology Anxiety on Employees's Job The Influence of Chatbots Adoption on D. Rosman; T. S. Putranto; Yuliana Customer Loyalty in the Foodservice Sector **Decision Support System for Distribution** Y. Karuniawati P.; M. N. Fawaiq; Kusrini Of Financial Assistance To Flood Victims Comparative Analysis Of Rainfall Value B. Setya; R. A. Nurhidayatullah; M. B. Hewen; K. Kusrini Prediction In Semarang Using Linear And K-**Nearest Neighbor Algorithms** Machine Learning-Based Classification of B. Budiman; N. Alamsyah; T. P. Yoga; R. Y. R. Alamsyah; House Prices: A Comparative Study C. Habibi Assessing The Importance of Dynamic V. Yunusov; F. Gafarov; A. Gilemzyanov; P. Ustin Features of Academic Performance Using Machine Learning Models During Distance Integrated Attendance System using NFC M. T. Tombeng; S. R. Pungus; R. Lontaan; R. Korompis; Optimizing Server Monitoring: Web-Based M. A. Febriantono; F. Nugroho **Application for System Operations** Minimum Message Length Mixture Y. Agusta Modelling of Rainfall Data Requirements Analysis for Risk M. Y. Ariks; N. Aini Rakhmawati Communication Systems with Design Multimodal Approach for Painting Price J. O. Indrawan; B. Josephine Filia; Chyntia; I. H. Combination of Stacking with Genetic D. A. Agustina Pertiwi; K. Ahmad; T. L. Nikmah; Algorithm Feature Selection to Improve Alamsyah; B. Prasetiyo; M. A. Muslim Al-powered Chatbot for Information S. W. Taju; G. Ferry Mandias; J. H. Moedjahedy; A. Service at Klabat University by Integrating Kusuma Wahyudi; R. Rotikan; E. Y. Putra OpenAI GPT-3 with Intent Recognition and Classification of Student Graduation Using R. Ocviani; Mustakim; Rusliyawati; M. Muharrom; I. Backpropagation Neural Network with Ahmad; Sepriano **Features Selection and Dimensions** 

Analysis of the MyECO Office Workspace	M. Benita; A. Pramono; M. A. Atsir; I. Audia Agustina; B.
Lighting System and Smart Lighting	K. Kurniawan; I. Bagus Ananta Wijaya
Impacts of IT Strategic Alignment and IT-	S. Kosasi; B. S. Riza; I. D. A. E. Yuliani; R. Laipaka; D.
enabled Dynamic Capabilities on Online	Fitriani; Madhiyono
Development of the 2Gather Mobile Apps	A. C. Denali; A. Pramono; D. P. Ashdiqi; M. I. Ramadhan;
and its Analysis of The Tourism Sector's	T. I. W. Primadani; I. B. A. Wijaya
Developing Mobile-Based Sports Match	P. A. G. Permana; P. Dewanti; E. Triandini; M. Rusli
Charts and Scoring for an Effective Match	
Designing Women's Safety Application	D. Artamadja; T. H. Faza; F. Irena; M. I. Maulana; G. L.
for Emergency Situations	Tobing; M. H. Widianto
Predict Student Performance with Machine	I. P. E. M. Putra; P. D. W. Ayu; D. P. Hostiadi; R. R.
Learning method: A - Review	Huizen; G. A. Pradipta; E. Triandini
Comparison Analysis of YOLO, ResNet, and	F. Fisranda; F. Austin; M. Sadrawi
EfficientNet for contagious skin diseases	
Decoding Acute Lymphoblastic Leukemia:	J. Hendrawan; J. Adrian; V. J. Lukmana; F. I. Kurniadi
Insights from Convolutional Neural	
Implementation of The C4.5 Algorithm in	D. Novianto; Y. S. Japriadi; Sujono; L. Tommy; H.
Expert Systems to Identify Potential	Febiansyah
<b>Enhancing Facial Expression Recognition</b>	T. Agustin; M. H. Purwidiantoro; M. L. Rahmadi
through Ensemble Deep Learning	
Design and Implementation of Chatbot for	R. J. Lontaan; S. W. Taju; J. A. G. Demakotta; F. M.
New Student Registration Information	Manampiring; G. M. W. Tangka; R. A. Sahulata
Using Sequence Matcher Algorithm	
	Lukman; I. M. A. D. Adnyana; F. Purnama; L. A.
Machine Learning Models for DNA	Latumakulita; A. A. Rosalia; I. W. A. J. Pawana
Sequence Analysis with K-mer Size	
	M. S. Natsir; E. Palantei; I. Nurtanio; A. Suyuti
Texture with Convolutional Neural	
Multi-Label Age Classification of	R. C. Maringka; A. Setyanto; E. T. Luthfi
Indonesian Song Lyrics using Deep Learning	
Quality Analysis of Decision Support	F. P. Juniawan; I. Zaliman; F. Arkan; D. Y. Sylfania
System Determine Best Campus in Bangka	
Belitung Province Using Webqual 4.0	
Dynamic Programming Algorithm using	M. Anditta; N. Amartya; L. S. Warnars; H. L. H. S.
Furniture Industry 0/1 Knapsack Problem	Warnars; A. Ramadhan; T. Siswanto; T. Mantoro; N.
IoT for Water Quality Categorization	H. Sastrohartono; A. W. Krisdiarto; A. I. Uktoro; R.
Constitut Contagn To Duna and Tours sings	Rahutomo; T. Suparyanto; B. Pardamean
Security System To Prevent Terrorism	O. H. Lengkong; S. W. Taju; C. F. Maabuat; R. J. Janis
Actions Using Face Recognition In Worship	C. A. Candani D. Tanaka, W. Italinasay
Enhancing Monkeypox Disease Detection	G. A. Sandag; P. Tangka; W. Italipessy
Performance: A Transfer Learning	
Approach for Accurate Image Identification	D. I. Handaka, C. N. Thamas, I. Indriaty,
Heuristic Behavior Model for Investor	B. L. Handoko; G. N. Thomas; L. Indriaty
Decision in Cryptocurrency Online Trading Comparison of Machine Learning Models	F. Prima; L. Dylan; A. A. S. Gunawan
for Classification of DDoS Attacks	1. Filma, E. Dylan, A. A. S. Gullawan
	C. Susanto; Nurdiansah; Hardi; Mudarsep; A.
Members of UKM Niphaz Diploma Club	Ramadhan; Salmiati
with the Fuzzy Tsukamoto Method	namaanan, sannaa
the razzy roundinoto wiethou	

Design and Build a Sign Language Detection K. Aryasa; A. Rusydi Application with Tensorflow Object ICORIS 2023 Author Index ICORIS 2023 Blank Page

### **IoT for Water Quality Categorization**

#### Hermantoro Sastrohartono, Andreas Wahyu Krisdiarto, and Arief Ika Uktoro

Agricultural Engineering Department, Faculty of Agricultural Technology Institute of Agriculture STIPER

Yogyakarta, Indonesia

hermantoro@instiperjogja.ac.id, andre@instiperjogja.ac.id, arief@instiperjogja.ac.id

#### Reza Rahutomo

Information System Department, School of Information Systems
Bina Nusantara University
Jakarta, Indonesia 11480
reza.rahutomo@binus.edu

#### **Teddy Suparyanto**

Bioinformatics & Data Science Research Center Bina Nusantara University Jakarta, Indonesia 11480 teddysup@binus.ac.id

#### Bens Pardamean

Computer Science Department, BINUS Graduate Program, Master of Computer Science
Bina Nusantara University
Jakarta, Indonesia 11480
<a href="mailto:bpardamean@binus.edu">bpardamean@binus.edu</a>

#### Abstract

Water studies in the scope of agriculture have adopted Internet of Things (IoT) to become a new big data collection methodology. This research aimed to deliver a method in water quality categorization. The research methodology for this study used a combination of water quality parameter measurement with two integrated IoT water sensors (turbidity and TDS sensor) and manual categorization. Based on the water categorization standard, the measured turbidity and TDS were matched to one water category. In the sensor precision test, the integrated IoT water sensors showed 94.40% for the turbidity sensor and 97.95% for the TDS sensor. Compared to other water samples, drinking water was successfully distinguished with valid categorization. Other water samples namely groundwater, tea, and coffee showed invalid remarks.

#### Keywords

Water quality, data categorization, Internet of Things, water sensors

#### 1. Introduction

As a substantial natural resource, water is facing risks that can be described as scarcity, pollution, and contamination. World Wildlife Fund (WWF) stated that the increase of water risks is not only caused by an environmental factor such as lack of precipitation or unmanageable water resources, but also the complex interaction with other domains such as industries (Orr et al. 2009). Schweitzer and Noblet defined that water pollution and contamination in the form of biological, chemical, and physical are threatening the safe-consumable water industry even though many initiatives have been established to protect water quality (Schweitzer and Noblet 2018).

Indicators of water quality, namely turbidity and total dissolved solids (TDS) are often utilized to categorize the quality of water samples beside biological oxygen demand, chemical oxygen demand, and conductivity (Alam et al. 2017; Pal et al. 2019; Khatri et al. 2020). Standard Methods for the Examination of Water and Wastewater organized analytical methods regarding water research (Federation et al. 2005). Not only classical wet chemical techniques, but the standard also covers modern instrumental techniques. Following the standard, Abbasnia et al. successfully assessed groundwater quality in three villages in Iran (Abbasnia et al. 2018). The result distinguishes 40 water samples into two classes, 40% are categorized as excellent water and the other 60% are categorized as good water samples.

On the other hand, the rapid development of Internet of Things (IoT) technology as an accurate data collection tool has been implemented in various water quality research. Aquaculture (Encinas et al. 2017; Huan et al. 2020) and coastal area management (Bresnahan et al. 2020) are two domains that have already implemented IoT sensors. NusaNet collaborates with Bina Nusantara University Bioinformatics and Data Science Research Center to research and develops several IoT implementation for smart pond (Darmalim et al. 2020; Darmalim et al. 2021).

#### 1.1 Objectives

This research was motivated to find a way to identified polluted water. A design of integrated IoT water sensors was tested to support data collection process at first and followed by water samples examination to check the difference between several water quality categories using two approaches: manual and IoT-based.

#### 2. Literature Review

#### 2.1. Water Quality Assessment

The Water Quality Index (WQI) covered various mathematical formulas to assess surface water quality in many studies using measured chemical parameters. Elsayed et al. applied an example of WQI named Irrigation Water Quality (IWQ) to water samples in the northern part of the Nile delta, Egypt. The calculation shows that 82% of water samples are categorized in a higher category, which indicates an ideal water sample for irrigation (Elsayed et al. 2020).

Ewaid, Abed, Al-Ansari, and Salih constructed Iraqi Water Quality Index for consumable water evaluation. Applied in Tigris River, The Iraq WQI was run in two phases to find the most influential water quality parameters by using principal component analysis and the Delphi method. Based on the water quality standards, the WQI scores are calculated by extracting the quality curves of selected parameters. The proposed method discovers that some rivers (Diyala, Euphrates, Diwaniyah) need traditional purification treatment such as sedimentation, filtration, and disinfection while reverse osmosis treatment is recommended for Shatt Al-Arab River (Ewaid et al. 2020).

#### 2.2. Integrated IoT Water Sensors Utilization

The IoT sensors have been used in many water-quality studies. Akhter, Siddiquei, Alahi, and Mukhopadhyay proposed a novel IoT sensor for nitrate concentration in the water (Vijayakumar et al. 2015). The novelty is completed with a wireless portable intelligent sensing system is developed for real-time monitoring purpose. Water samples that acquired through the system is utilized to train machine learning algorithm for determining temperature and nitrate concentrations.

Li, Xia, Chen, Zhao, and De Silva designed and developed an automated water quality survey tool with the mobile ability (Li et al. 2017). At least, six water quality parameters such as Chlorophyll A, Dissolved Oxygen, Turbidity, Conductivity, Salinity, and Temperature could be recorded and transmitted for further evaluation. The research interprets water quality surveys with Online Water Quality Index (OLWQI), so automatic online data processing is facilitated on the device when the IoT platform is deployed in the real water source.

#### 3. Research Methodology

#### 3.1. Integrated IoT Sensor

Hermantoro et al. proposed an integrated IoT sensor design for water quality data acquisition (Hermantoro et al. 2021). Figure 1 depicts the conceptual design of an integrated IoT sensor, there were three main parts to perform water sample characteristic measurements and data recording, namely: input sensors, processing units, and visualizations. The characteristics of water samples were divided into four different measurements such as temperature, pH, turbidity, and TDS. The utilization of the Arduino Mega 2560 R3 microcontroller and SIM 800

module were combined as a processing unit to compile all measurements from water sensors. The design was included with a 0.96" wide LCD OLED screen for visualization. Figure 2 illustrates the realization of the conceptual design.

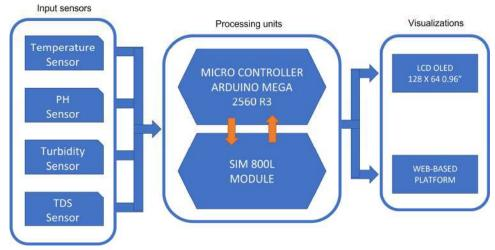


Fig 1. Conceptual Design of Integrated IoT Water Sensor

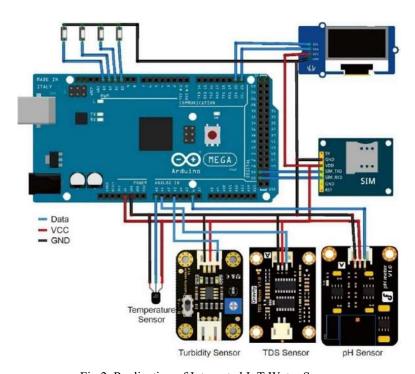


Fig 2. Realization of Integrated IoT Water Sensor

#### 3.2. Water Samples

This research utilized five different water samples as listed in Table 1. Overall, two types of water were prepared, namely consumable water (sample 1,3,5) and water for agricultural purposes (sample 2 and 4). A number of water characteristic measurements namely temperature, pH, turbidity, and TDS were recorded from laboratory examination and compared to measurements generated from integrated water IoT sensors.

Table 1. Water Samples

Water Sample	Description	Temp.	pH (pH)	Turbidity (NTU)	TDS (PPM)
1	Drinking water	30.13	6.16	0.48	132
2	Groundwater with sugar	29.53	1.13	20.13	206
3	Tea	29.86	5.26	81.67	274
4	Groundwater with dirt	29.50	5.40	1350	354
5	Coffee	29.73	2.66	1160	545

#### 3.3. Sensor Accuracy and Precision test

There are three mathematical equations employed in this study to measure sensor accuracy and precision. Equation 1 and 2 generate accuracy rate and error rate respectively. Meanwhile equation 3 generates sensors' precision. The sensors were tested with water samples as described on Table I. All of the equations are described as follows:

$$Accuracy = 1 - \left(\frac{Lab - Sensor}{Lab}\right) 100\% \tag{1}$$

$$Error = \frac{Lab - Sensor}{Lab} 100\% \tag{2}$$

$$Precision = 1 - \left(\frac{Sensor - Avg Sensor}{Sensor}\right) 100\%$$
 (3)

Where 'Lab' equals to data collected from laboratory trials, 'Sensor' equals to data measured by sensors, and 'Average Sensor' equals to division the sum total of a set of sensor data by the number of sensors to record activities.

#### 3.4. Water Categorization

To perform water quality categorization, each turbidity and TDS record was validated to a water quality category which was defined in Table 2. Each class had a range of tolerable measurements for turbidity and TDS. A valid categorization was defined when turbidity and TDS were in the same row. A categorization task was marked as 'invalid' if both turbidity and TDS measurements were not located in the same row.

Table 2. Water Categorization

Category	Turbidity (NTU)	TDS (PPM)
A	1-5	1-600
В	5-25	600-900
С	26-100	900-1200
D	100+	1200+

#### 4. Results and Discussion

#### 4.1 Sensor Accuracy and Precision Test

A precision test was run on water sample 2 in the separate research laboratory. The test was focused to ensure the precision of the integrated IoT sensor. Two of four sensors were activated in the precision test since the necessity of water categorization only require both NTU and TDS. The examinations were run for 15 trials, and illustrates in figure 3 for turbidity and figure 4 for TDS. Overall, both sensor tests have contrast results. When turbidity sensor shows a stable performance from the beginning, TDS sensor shows dynamic performance until meet a stable performance on trial 11 to 15. Table 3 showed that turbidity and TDS sensors were performing precisely with 94.40% and 97.95% precision according to the calculation of Equation 3.

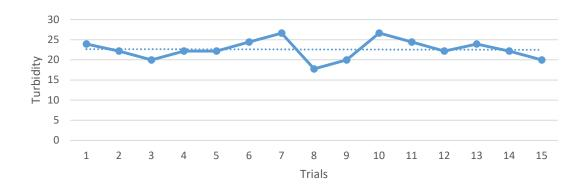


Fig 3. Turbidity Sensor Accuracy and Precision Test

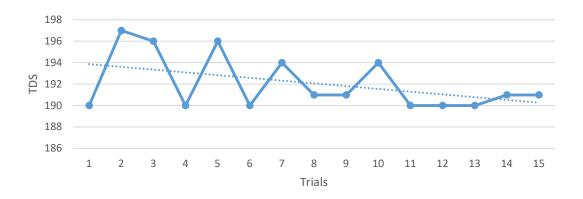


Fig 4. NTU Sensor Accuracy and Precision Test

Table 3. Sensor Precision Test

Trial	NTU	TDS
1	23.93	190
2	22.19	197
3	19.97	196
4	22.19	190
5	22.19	196
6	24.42	190
7	26.62	194
8	17.74	191
9	19.97	191
10	26.64	194
11	24.42	190
12	22.19	190
13	23.93	190
14	22.19	191
15	19.97	191
Average	22.59	192
Precision (%)	94.40	97.95

#### 4.2 Water Quality Categorization

Table 4 shows the result of water quality categorization that was applied to water samples 1-5. The integrated water sensor was only capable to categorize water sample 1 as category A. Unlike the result from manual categorization, the integrated sensors showed invalid remarks for samples 2-5 due to unmatched turbidity and TDS categorization. On the other hand, according to manual categorization, samples 4 and 5 was categorized as category D indicate that the samples were polluted since they contain a large number of materials. While sample 1 was indicated as pure water with the least material contained, samples 2 and 3 were categorized as category B and C respectively.

Water Sample	Manual Categorization	Sensor Categorization
1	A	A
2	В	Invalid
3	С	Invalid
4	D	Invalid
5	D	Invalid

Table 4. Water Categorization Results

#### 4.3 Discussion

The capability of Integrated IoT Water Sensor was limited to support in categorizing whether the water was drinkable using turbidity and TDS sensor. If Integrated IoT Water Sensor was well established and applied, all necessary water parameters required by WQI were able to be captured and managed in a reliable repository. Utilization of WQI models was facilitated once the database was established as well.

Compared to the integrated IoT platform by Li, Xia, Chen, Zhao, and De Silva, this proposed design and categorization method were surpassed (Li et al. 2017). The utilization of varied sensors and a more advanced water quality index generated a more reliable analysis of an aquatic territory. Furthermore, mobile ability enabled the IoT platform to survey certain water territories without requiring a coordinate input.

This research reveals several opportunities in water studies if the integrated IoT water sensor was established with a more mature data repository infrastructure. Several studies by Caraka et al. that applying the statistical approach to forecast rainfall and water balance could enrich with data collection supported by IoT sensors (Caraka et al. 2018a; Caraka et al. 2018b; Caraka et al. 2019c; Caraka et al. 2019c; Caraka et al. 2020). In the scope of the monitoring system, the collected water quality parameters could be monitored in a comprehensible interface that was studied by Cenggoro (Cenggoro et al. 2018), Baurley (Baurley et al. 2018), and Budiarto et al. (Budiarto et al. 2018). The last, there was an opportunity that enables people to study the characteristics of water through a learning management system proposed by Pardamean et al. (Firmansyah et al.; Pardamean et al. 2018).

#### 5. Conclusion

The variety of water risks urges the application of IoT in categorizing water quality. In the scope of agriculture, the proposed solution was expected to find whether a water sample is polluted or pure. If all results in this paper were compiled very well, it can be seen that the objective of the research is obtained because the integrated IoT water sensor was capable to categorize pure water. However, the limitation of categorizing various contaminations still needs to be solved. The rest of the water samples namely groundwater, tea, and coffee were showing invalid remarks. There are two recommendations for further development: first, water purity detection is recommended for enhancement with modern classification techniques like artificial neural networks. Second, in order to categorize more water types, it is recommended to enhance the proposed design with combinations of water sensors. The findings of this research that concluded in this part remarked that with the proposed IoT sensor integration we can categorize the purity of a water sample in a proper experiment that involved the latest sensory technology instead of manual approach.

#### References

- Abbasnia, A., Radfard, M., Mahvi, A. H., Nabizadeh, R., Yousefi, M., Soleimani, H., and Alimohammadi, M., 2018, Groundwater quality assessment for irrigation purposes based on irrigation water quality index and its zoning with GIS in the villages of Chabahar, Sistan and Baluchistan, Iran, *Data in Brief*, 19, 623–31.
- Alam, M. Z., Carpenter-Boggs, L., Rahman, A., Haque, M. M., Miah, M. R. U., Moniruzzaman, M., Qayum, M. A., and Abdullah, H. M., 2017, Water quality and resident perceptions of declining ecosystem services at Shitalakka wetland in Narayanganj city, *Sustainability of Water Quality and Ecology*, **9**, 53–66.
- Baurley, J. W., Budiarto, A., Kacamarga, M. F., and Pardamean, B., 2018, A web portal for rice crop improvements, *International Journal of Web Portals*, **10**(2), 15–31.
- Bresnahan, P. J., Wirth, T., Martz, T., Shipley, K., Rowley, V., Anderson, C., and Grimm, T., 2020, Equipping smart coasts with marine water quality IoT sensors, *Results in Engineering*, 5, 100087.
- Budiarto, A., Kacamarga, M. F., Suparyanto, T., Purnamasari, S., Caraka, R. E., Muljo, H. H., and Pardamean, B., 2018, SMARTD Web-Based Monitoring and Evaluation System, In 2018 Indonesian Association for Pattern Recognition International Conference (INAPR), 172–6, IEEE.
- Caraka, R. E., Bakar, S. A., Pardamean, B., and Budiarto, A., 2018a, Hybrid support vector regression in electric load during national holiday season, *Proceedings 2017 International Conference on Innovative and Creative Information Technology: Computational Intelligence and IoT, ICITech 2017*, **2018-Janua**(November), 1–6.
- Caraka, R. E., Supatmanto, B. D., Tahmid, M., Soebagyo, J., Mauludin, M. A., Iskandar, A., and Pardamean, B., 2018b, Rainfall forecasting using PSPline and rice production with ocean-atmosphere interaction, In *IOP Conference Series: Earth and Environmental Science*, Vol. 195, 12064.
- Caraka, R. E., Ulhusna, M., Darmawan Supatmanto, B., Goldameir, N. E., Hutapea, B., Darmawan, G., Novitasari, D. C. R., and Pardamean, B., 2019a, Generalized Spatio Temporal Autoregressive Rainfall-Enso Pattern in East Java Indonesia, 1st 2018 Indonesian Association for Pattern Recognition International Conference, INAPR 2018 Proceedings(September), 75–9.
- Caraka, R. E., Bakar, S. A., and Tahmid, M., 2019b, Rainfall forecasting multi kernel support vector regression seasonal autoregressive integrated moving average (MKSVR-SARIMA), In *AIP Conference Proceedings*, Vol. 2111, 20014.
- Caraka, R. E., Chen, R. C., Toharudin, T., Pardamean, B., Bakar, S. A., and Yasin, H., 2019c, Ramadhan short-term electric load: A hybrid model of cycle spinning wavelet and group method data handling (CSW-GMDH), *IAENG International Journal of Computer Science*, **46**(4).
- Caraka, R. E., Chen, R. C., Bakar, S. A., Tahmid, M., Toharudin, T., Pardamean, B., and Huang, S.-W., 2020, Employing best input svr robust lost function with nature-inspired metaheuristics in wind speed energy forecasting, *IAENG Int. J. Comput. Sci*, 47(3), 572–84.
- Cenggoro, T. W., Budiarto, A., Rahutomo, R., and Pardamean, B., 2018, Information System Design for Deep Learning Based Plant Counting Automation, In 2018 Indonesian Association for Pattern Recognition International Conference (INAPR), 329–32.
- Darmalim, F., Hidayat, A. A., Cenggoro, T. W., Purwandari, K., Darmalim, S., and Pardamean, B., 2021, An integrated system of mobile application and IoT solution for pond monitoring, *IOP Conference Series: Earth and Environmental Science*, **794**, 12106.
- Darmalim, U., Darmalim, F., Darmalim, S., and Ahmad, A., 2020, IoT Solution for Intelligent Pond Monitoring IoT Solution for Intelligent Pond Monitoring, In *International Conference on Eco Engineering Development*.
- Elsayed, S., Hussein, H., Moghanm, F. S., Khedher, K. M., Eid, E. M., and Gad, M., 2020, Application of Irrigation Water Quality Indices and Multivariate Statistical Techniques for Surface Water Quality Assessments in the Northern Nile Delta, Egypt, *Water*, **12**(12), 3300.
- Encinas, C., Ruiz, E., Cortez, J., and Espinoza, A., 2017, Design and implementation of a distributed IoT system for the monitoring of water quality in aquaculture, In 2017 Wireless Telecommunications Symposium (WTS), 1–7.
- Ewaid, S. H., Abed, S. A., Al-Ansari, N., and Salih, R. M., 2020, Development and evaluation of a water quality index for the Iraqi rivers, *Hydrology*, **7**(3), 67.
- Federation, W. E., Association, A. P. H., and others, 2005, Standard methods for the examination of water and wastewater, *American Public Health Association (APHA): Washington, DC, USA*.
- Firmansyah, E., Nurjannah, D., Dinarti, S. I., Sudigyo, D., Suparyanto, T., and Pardamean, B., Learning Management System for oil palm smallholder-owned plantations.
- Hermantoro, S., Suparman, S., Ariyanto, D., Rahutomo, R., Suparyanto, T., and Pardamean, B., 2021, IoT Sensors Integration for Water Quality Analysis, In *The 1st International Conference on Computer Science and Artificial Intelligence*.
- Huan, J., Li, H., Wu, F., and Cao, W., 2020, Design of water quality monitoring system for aquaculture ponds based

- on NB-IoT, Aquacultural Engineering, 90, 102088.
- Khatri, N., Tyagi, S., Rawtani, D., Tharmavaram, M., and Kamboj, R. D., 2020, Analysis and assessment of ground water quality in Satlasana Taluka, Mehsana district, Gujarat, India through application of water quality indices, *Groundwater for Sustainable Development*, 10, 100321.
- Li, T., Xia, M., Chen, J., Zhao, Y., and De Silva, C., 2017, Automated water quality survey and evaluation using an IoT platform with mobile sensor nodes, *Sensors*, 17(8), 1735.
- Orr, S., Cartwright, A., and Tickner, D., 2009, Understanding Water Risks.
- Pal, C. B., Pant, R. R., Rimal, B., and Mishra, A. D., 2019, Comparative Assessment 0f Water Quality in the Bagmati River Basin, Nepal, *ZOO-Journal*, **5**, 68–78.
- Pardamean, B., Baurley, J. W., Perbangsa, A. S., Utami, D., Rijzaani, H., and Satyawan, D., 2018, Information technology infrastructure for agriculture genotyping studies, *Journal of Information Processing Systems*, 14(3), 655–65.
- Schweitzer, L., and Noblet, J., 2018, Water contamination and pollution, In *Green chemistry*, 261–90, Elsevier. Vijayakumar, N., Ramya, and R, 2015, The real time monitoring of water quality in IoT environment, In 2015

  International Conference on Innovations in Information, Embedded and Communication Systems (ICIIECS), 1–5

#### **Biography**

**Dr. Hermantoro** has a strong background in agriculture engineering with more than thirty years of experience. He started his educational path at Universitas Gadjah Mada for the bachelor and magister program. In 2003, he obtained his doctoral degree from the faculty of Agricultural Engineering at Institut Pertanian Bogor. In the last five years, he finished various agricultural research that combined with recent technology such as Decision Support Systems, Artificial Neural Networks, Geographical Information Systems, and Drone. Based on the research, he regularly published research papers and textbooks about the science of agriculture and agricultural engineering.

**Dr. Andreas Wahyu Krisdiarto** received his Doctoral degree in Agricultural Mechanization from Universitas Gadjah Mada. His educational path in Agricultural Mechanization was started at Universitas Gadjah Mada and was followed by finishing the Magister Program of Agroindustry at the Asian Institute of Technology, Thailand. In the last ten years, his research discussed many technology applications like database systems, business intelligence, and decision support systems in the scope of agricultural research. He also conducted community services regularly in the last ten years in several areas in Java such as Pacitan, and Cilacap.

**Arief Ika Uktoro** earned his bachelor degree of agricultural engineering from Instiper on 2006. He pursued Magister of Remote Sensing in Universitas Gadjah Mada from 2010 and graduated on 2012. In the last five years, he led many applied research of geographical information systems and database systems in the scope of agriculture. Regularly, he published agricultural engineering papers that covered discussions namely early agriculture education, decision support system for oil palm industry, drone image analysis, and geographical information systems.

**Reza Rahutomo** earned both his Bachelor's and Master of Information System from Binus University. He worked in Japan for an AI developer company as a Technology Development Consultant until he returned to Indonesia in 2017 to apply his AI and data science experience and knowledge. Besides machine learning, his expertise and curiosity covered data engineering, time series analysis, and public speaking as well. Starting in 2020, he becomes a faculty member of the School of Information System and teaches database systems and data warehouses regularly.

**Teddy Suparyanto** has a deep understanding of developing and managing IT systems in the educational and agroindustry sectors. He currently holds an appointment as a Research Associate at Bioinformatics & Data Science Research Center (BDSRC) | AI Research & Development Center (AIRDC) and as a Lecturer of agricultural informatics engineering at STIPER Agricultural University in Yogyakarta, Indonesia. Graduated from the mathematics teacher education faculty, he has an educational background in mathematics, teaching skills, educational psychology, pedagogy philosophy, teaching strategy, and learning media. His expertise in statistics is very helpful in the data analysis process. He completed his master's degree program in information technology at Bina Nusantara University.

**Dr. Bens Pardamean** has over thirty years of global experience in information technology, bioinformatics, and education, including a strong background in database systems, computer networks, and quantitative research. His professional experience includes being a practitioner, researcher, consultant, entrepreneur, and lecturer. His current research interests are in developing and analyzing genetic data in cancer studies and genome-wide association studies (GWAS) for agriculture genetic research. After successfully leading the Bioinformatics Research Interest Group, he currently holds a dual appointment as the Director of Bioinformatics & Data Science Research Center (BDSRC) and as an Associate Professor of Computer Science at the University of Bina Nusantara (BINUS) in Jakarta, Indonesia. He earned a doctoral degree in informative research from the University of Southern California (USC), as well as a master's degree in computer education and a bachelor's degree in computer science from California State University, Los Angeles.